

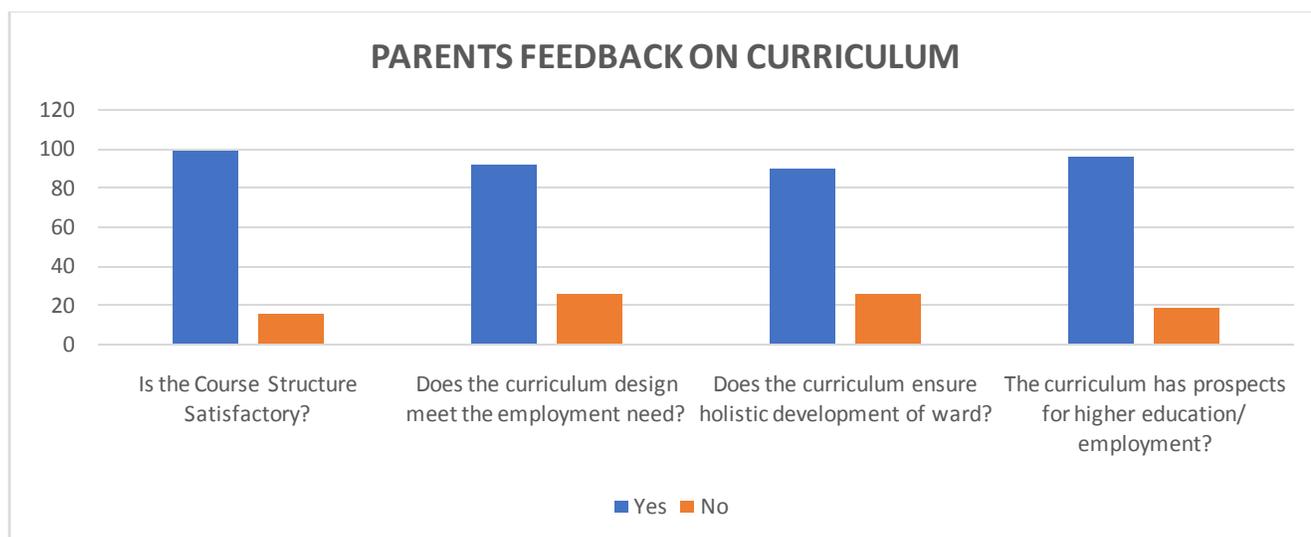


## Feedback Process:

The institution makes continuous efforts to ensure quality of curriculum, Academic Environment and other aspects of the institution. Feedback from all the stakeholders is taken as the most important thing to maintain and enhance the quality of institution in all the aspects. As a part of this process, the internal quality assurance cell (IQAC) collects feedback from all the stakeholders such as Parents, Alumni, Teachers, Students and Non-Teaching staff and analyzes annually. Feedback from Alumni and Parents are collected during Alumni and Parents teachers' meetings (PTMs). Whereas Feedback from Teachers, Non-Teaching staff and Students are collected at the end of the academic year. The analysis of the feedback from various stakeholders for the year 2019-2020 is as follows:

### 1. PARENTS FEEDBACK ON CURRICULUM-114

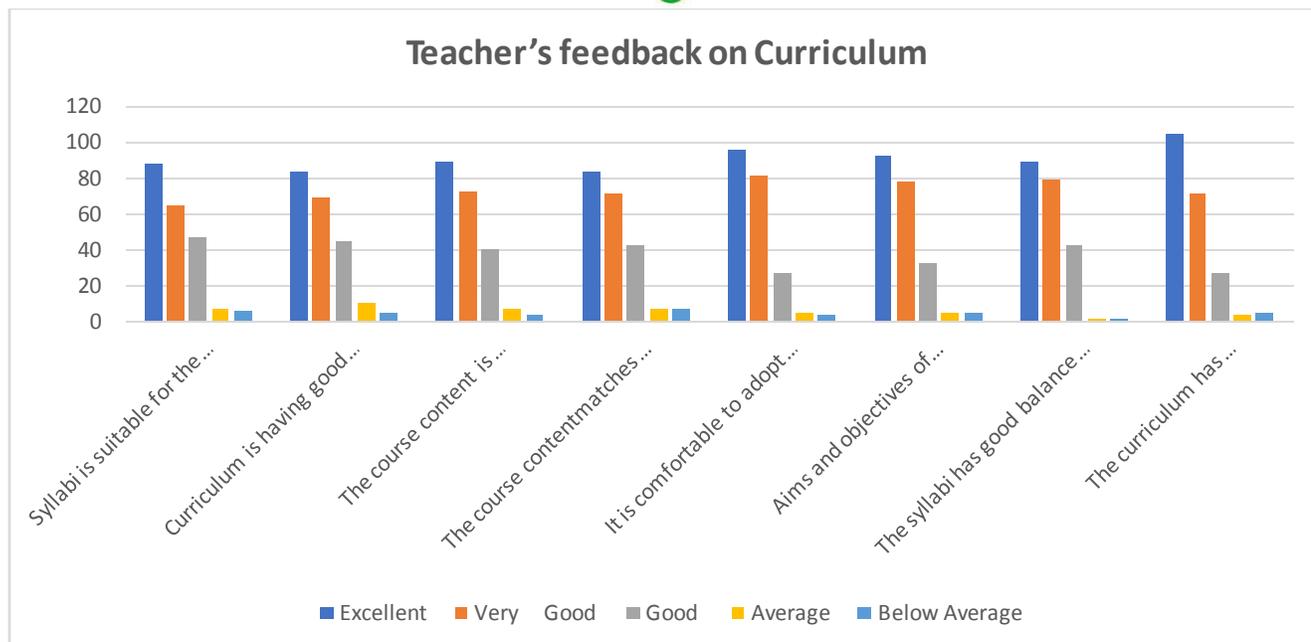
S.No	Question	Yes	No	% of Yes
1	Is the Course Structure Satisfactory?	99	15	86.8
2	Does the curriculum design meet the employment need?	92	25	80.7
3	Does the curriculum ensure holistic development of ward?	89	25	78.0
4	The curriculum has prospects for higher education/ employment?	96	18	84.2





## 2. Teacher's feedback on Curriculum-215

S.No	Questions	Excellent	Very Good	Good	Average	Below Average	Total	% of Excellent, Very Good & Good
1	Syllabi is suitable for the course	88	65	47	8	7	215	93
2	Curriculum is having good academic flexibility	84	69	45	11	6	215	92
3	The course content is relevant to course outcome:	89	73	41	8	4	215	94
4	The course content matches the needs of all levels of learner	84	72	43	8	8	215	93
5	It is comfortable to adopt new pedagogical teaching techniques in the stipulated time period as planned for curriculum transaction	96	82	28	5	4	215	95
6	Aims and objectives of the syllabi are well defined and clear	92	78	33	6	6	215	94
7	The syllabi has good balance between theory and application	89	79	43	2	2	215	98
8	The curriculum has prospects for higher education /employability	105	72	28	4	6	215	95

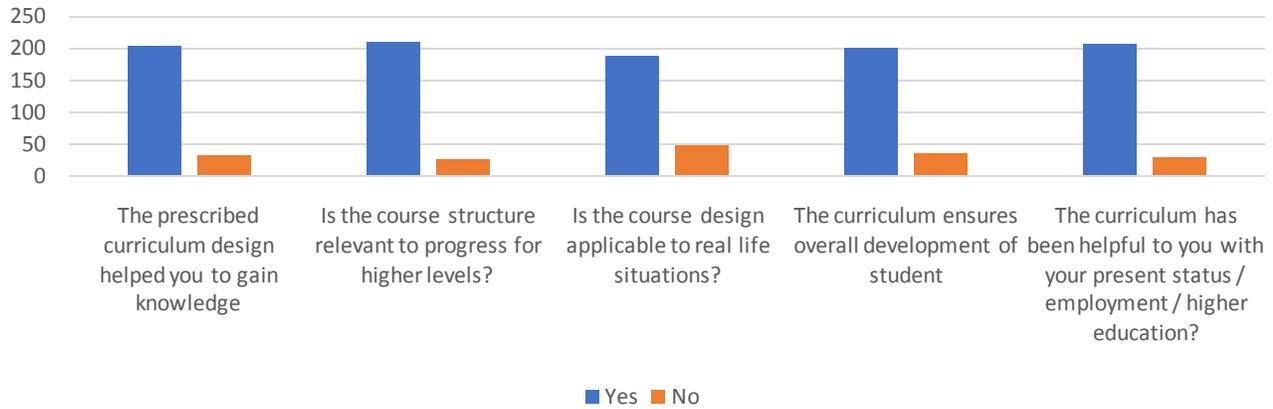


### 3. Feedback form for Alumni on curriculum-238

S.No	Question	Yes	No	% of Yes
1	The prescribed curriculum design helped you to gain knowledge	204	34	85.7
2	Is the course structure relevant to progress for higher levels?	210	28	88.2
3	Is the course design applicable to real life situations?	189	49	79.4
4	The curriculum ensures overall development of student	201	37	84.5
5	The curriculum has been helpful to you with your present status / employment / higher education?	206	32	86.6



### Feedback form for Alumni on curriculum





#### 4. Students Feedback:

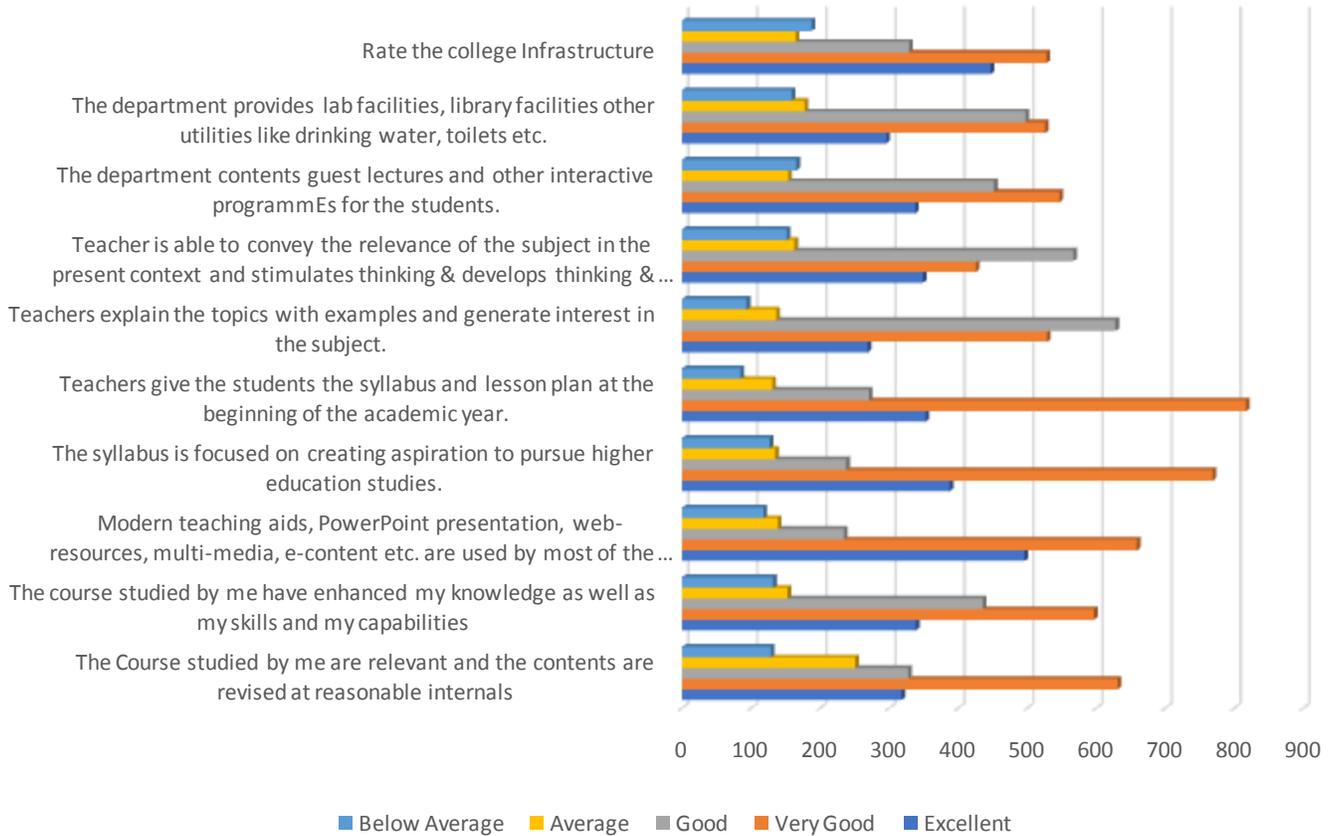
Feedback from students is collected online through Google form. Questionnaire is structured on curriculum and academic environment. The questions in all these cases are to be answered on 5 rating scale beginning below average to excellent. Results of the feedback analysis are carried out based on the percentage of rating. Bar diagrams were used for better presentation of the analysis.

S. no	Description	Excellent	Very Good	Good	Average	Below Average	Total	Percentage (Excellent & Very Good & Good )
1	The Course studied by me are relevant and the contents are revised at reasonable internals	318	631	328	251	129	1657	77%
2	The course studied by me have enhanced my knowledge as well as my skills and my capabilities	339	597	436	153	132	1657	82.8%
3	Modern teaching aids, PowerPoint presentation, web-resources, multi-media, e-content etc. are used by most of the teachers while teaching.	496	659	235	139	118	1657	83.8%
4	The syllabus is focused on creating aspiration to pursue higher education studies.	388	769	238	135	127	1657	84%
5	Teachers give the students the syllabus and lesson plan at the beginning of the academic year.	353	817	271	131	85	1657	87%
6	Teachers explain the topics with examples and generate interest in the subject.	269	529	628	137	94	1657	86%
7	Teacher is able to convey the relevance of the subject in the present context and stimulates thinking & develops thinking & leadership skills.	349	426	567	163	152	1657	81%
8	The department contents guest lectures and other interactive programmEs for the students.	338	547	452	154	166	1657	80.7%
9	The department provides lab facilities, library facilities other utilities like drinking water, toilets etc.	296	526	498	178	159	1657	79.7%
10	Rate the college Infrastructure a) Games & sports b) Extra curricular c) Placement cell d) Wi-Fi-facilities e) Examination system	447	528	329	165	188	1657	78.7%



	f) Hostel & mess						
	g) Medical facilities						

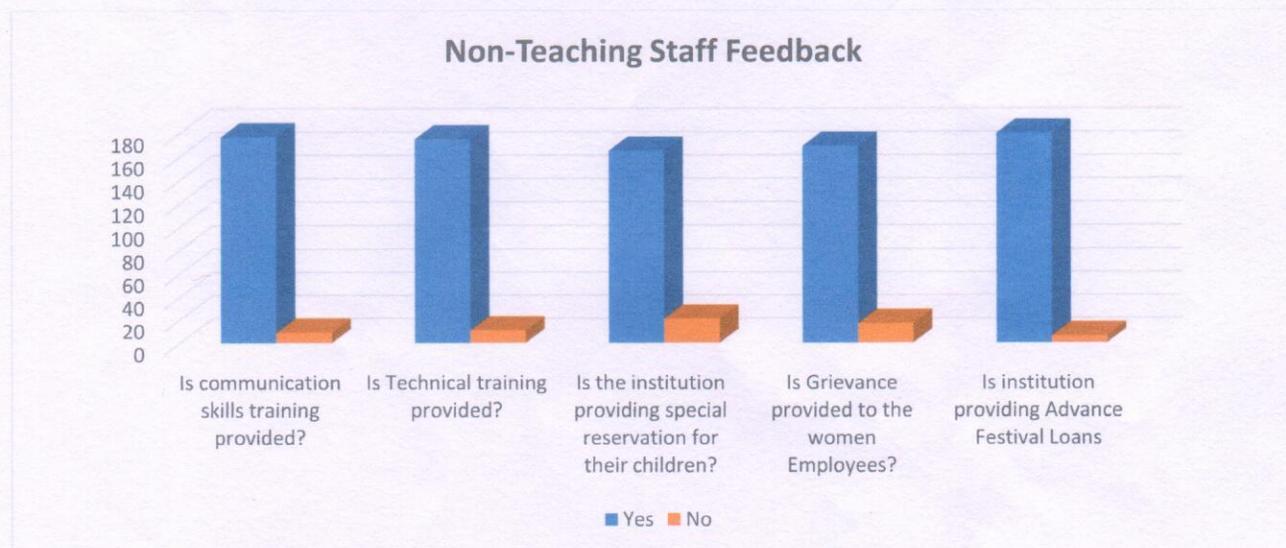
### Students Feedback

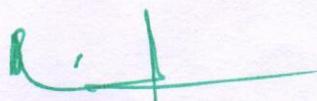




### 5. Non-Teaching Staff Feedback-186

S.No	Question	Yes	No	% of Yes
1	Is communication skills training provided?	177	9	95.2
2	Is Technical training provided?	175	11	94.1
3	Is the institution providing special reservation for their children?	165	21	88.7
4	Is Grievance provided to the women Employees?	169	17	90.9
5	Is institution providing Advance Festival Loans	180	6	96.8



  
**PRINCIPAL**  
**NIZAM COLLEGE, O.U.**  
**HYDERABAD-500 001.**